

1N4933G – 1N4937G Rohs



1.0A GLASS PASSIVATED FAST RECOVERY DIODE

Features

- Glass Passivated Die Construction
- Low Forward Voltage Drop
- High Current Capability
- High Reliability
- High Surge Current Capability

Mechanical Data

- Case: DO-41, Molded Plastic
- Terminals: Plated Leads Solderable per MIL-STD-202, Method 208
- Polarity: Cathode Band
- Weight: 0.34 grams (approx.)
- Mounting Position: Any
 Morting Type Number
- Marking: Type NumberLead Free: For RoHS / Lead
- Lead Free: For RoHS / Lead Free Version,
 Add "-LF" Suffix to Part Number, See Page 4

DO-41					
Dim	Min	Max			
Α	25.4	_			
В	4.06	5.21			
С	0.71	0.864			
D	2.00	2.72			
All Dimonsions in mm					

Maximum Ratings and Electrical Characteristics @T_A=25°C unless otherwise specified

Single Phase, half wave, 60Hz, resistive or inductive load. For capacitive load, derate current by 20%.

Characteristic	Symbol	1N4933G	1N4934G	1N4935G	1N4936G	1N4937G	Unit
Peak Repetitive Reverse Voltage Working Peak Reverse Voltage DC Blocking Voltage	VRRM VRWM VR	50	100	200	400	600	V
RMS Reverse Voltage	VR(RMS)	35	70	140	280	420	V
Average Rectified Output Current (Note 1) @T _A = 75°C	lo			1.0			А
Non-Repetitive Peak Forward Surge Current 8.3ms Single half sine-wave superimposed on rated load (JEDEC Method)	IFSM	30			А		
Forward Voltage @I _F = 1.0A	VFM	1.2			V		
	IRM	5.0 100			μΑ		
Reverse Recovery Time (Note 2)	trr	200		nS			
Typical Junction Capacitance (Note 3)	Cj	15		pF			
Operating Temperature Range	Tj	-65 to +150		°C			
Storage Temperature Range	Тѕтс	-65 to +150		°C			

Note: 1. Leads maintained at ambient temperature at a distance of 9.5mm from the case

- 2. Measured with IF = 0.5A, IR = 1.0A, IRR = 0.25A. See figure 5.
- 3. Measured at 1.0 MHz and applied reverse voltage of 4.0V D.C.

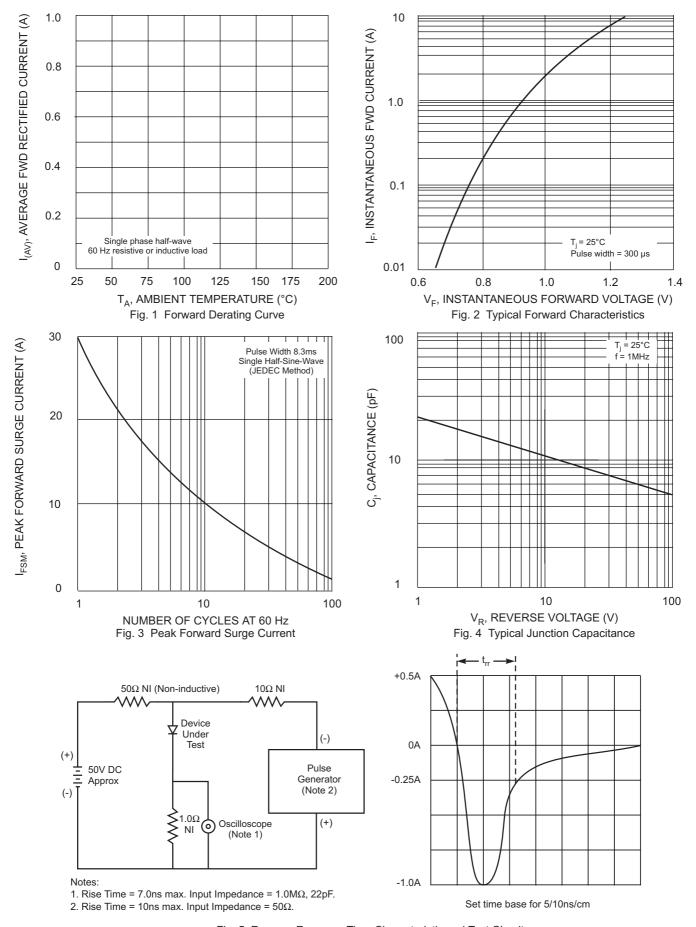
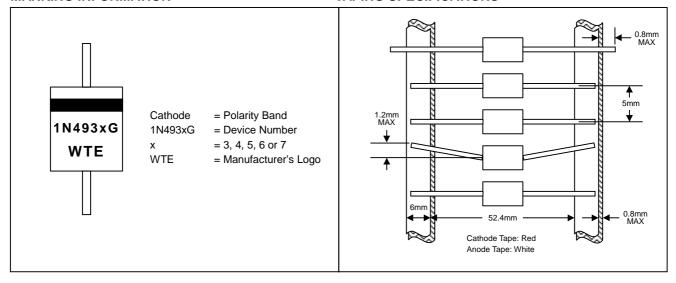


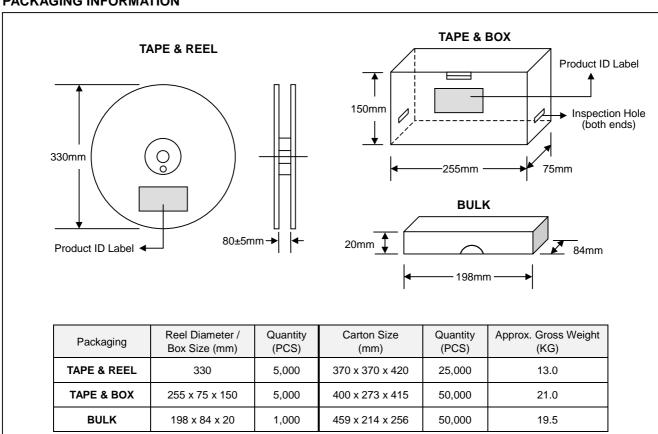
Fig. 5 Reverse Recovery Time Characteristic and Test Circuit

MARKING INFORMATION

TAPING SPECIFICATIONS



PACKAGING INFORMATION



Note: 1. Paper reel, white or gray color. Core material: plastic or metal.

2. Components are packed in accordance with $\dot{\text{EIA}}$ standard RS-296-E.

ORDERING INFORMATION

Product No.	Package Type	Shipping Quantity		
1N4933G-T3	DO-41	5000/Tape & Reel		
1N4933G-TB	DO-41	5000/Tape & Box		
1N4933G	DO-41	1000 Units/Box		
1N4934G-T3	DO-41	5000/Tape & Reel		
1N4934G-TB	DO-41	5000/Tape & Box		
1N4934G	DO-41	1000 Units/Box		
1N4935G-T3	DO-41	5000/Tape & Reel		
1N4935G-TB	DO-41	5000/Tape & Box		
1N4935G	DO-41	1000 Units/Box		
1N4936G-T3	DO-41	5000/Tape & Reel		
1N4936G-TB	DO-41	5000/Tape & Box		
1N4936G	DO-41	1000 Units/Box		
1N4937G-T3	DO-41	5000/Tape & Reel		
1N4937G-TB	DO-41	5000/Tape & Box		
1N4937G	DO-41	1000 Units/Box		

- Products listed in **bold** are WTE **Preferred** devices.
- 2. Shipping quantity given is for minimum packing quantity only. For minimum
- order quantity, please consult the Sales Department.

 To order RoHS / Lead Free version (with Lead Free finish), add "-LF" suffix 3. to part number above. For example, 1N4933G-TB-LF.

Won-Top Electronics Co., Ltd (WTE) has checked all information carefully and believes it to be correct and accurate. However, WTE cannot assume any responsibility for inaccuracies. Furthermore, this information does not give the purchaser of semiconductor devices any license under patent rights to manufacturer. WTE reserves the right to change any or all information herein without further notice.

WARNING: DO NOT USE IN LIFE SUPPORT EQUIPMENT. WTE power semiconductor products are not authorized for use as critical components in life support devices or systems without the express written approval.

Won-Top Electronics Co., Ltd.

No. 44 Yu Kang North 3rd Road, Chine Chen Dist., Kaohsiung, Taiwan

Phone: 886-7-822-5408 or 886-7-822-5410

Fax: 886-7-822-5417 Email: sales@wontop.com Internet: http://www.wontop.com

We power your everyday.